SHRI G. H. GOSRANI COMMERCE & SHRI D. D. NAGDA BBA COLLEGE - JAMNAGAR.

Feedback from outgoing students

Name:		Roll no:
Class:	Year:	Date :
Mob. No.:	Email II	D

S.No	Particulars	Agree	Strongly agree	Neutral	Disagree	Strongly disagree
1	The college's location and infrastructural facilities serve as a good learning center.				3	
2	The course offered prepares us to do our duties in the work environment. (course means subject)	A. T. T.			NAG	
3	The college makes good use of technology.				7	
4	The use of technology has reinforced learning or teaching.			0		
5	The college provides enough opportunities to ensure an overall development of the student.	कर्ष	H TO			
6	The college fulfills its mission through its activities.					
7	There is a healthy relationship between the faculty and the students.					

8	The faculty uses several novel ways to teach and make the lesson interesting and interactive.					
9	The faculty uses ICT, web resources to make teaching effective.					
10	The faculty relates course material with real world situations.	1	R			
11	The placement Cell of the college is active.					
12	The syllabi are completed on time.				18	
13	The Internal Evaluation is conducted in a transparent and appropriate way.					
14	The college helps students in realizing their strengths and developmental needs.				AG	
15	The disciplinary measures help to maintain decorum in the college.			Á		
16	Grievances/problems are solved well in time.	5	H Ø			
17	The college takes steps to ensure security of the students in the college.	97				
18	Drinking water facility and Wash rooms are hygienic and properly maintained.					

19	The college realizes its duty towards the less privileged and conducts several social service activities.			
20	Overall the experience in the college was good.			
*Serve	your Alma Mater through your suggestio	ons.		
1.	JCh A		(O)	
2.	3//		1 5	



FEEDBACK OF OUT GOING STUDENTS BBA AND BCOM (2016-17)

GHG – DDN College conducted survey of BBA students regarding various amenities provided by GHG – DDN.

Following are list of attributes / variables of amenities which were considered by college

SR NO	PARTICULARS
1	Location
2	Courses offered
3	Technology
4	Teaching - Learning pedagogy
5	Opportunities
6	Activities
7	Relationships with faculty
8	Novels ways to teach
9	Faculty uses ICT
10	Real world situations
11	Placement cells
12	Syllabus completion
13	Internal evaluation
14	Development needs
15	Discipline
16	Problems solved
17	Security
18	Drinking water
19	Social Services activities
20	Overall experience

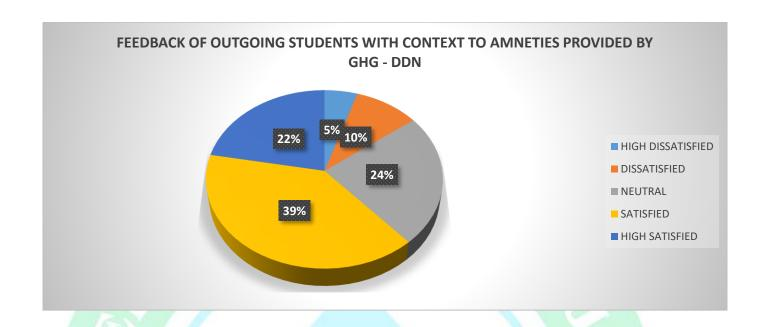
Students were to give answers in accordance of scaling.

Scaling technique were considered as follows:-

Highly dissatisfied	Dissatisfied	Neutral	Satisfied	Highly satisfied
0	1	2	3	4

Survey of total 290 student was taken into consideration by classifying target population into streams of BCOM and BBA which is as follows:

STREAM	TOTAL NUMBER OF STUDENTS
всом	110
ВВА	180



DATA ANALYSIS AND INTERPRETATION

The above graph indicates:-

The average result of facilities provided by GHG – DDN is 5 % with context to students who are highly dissatisfied

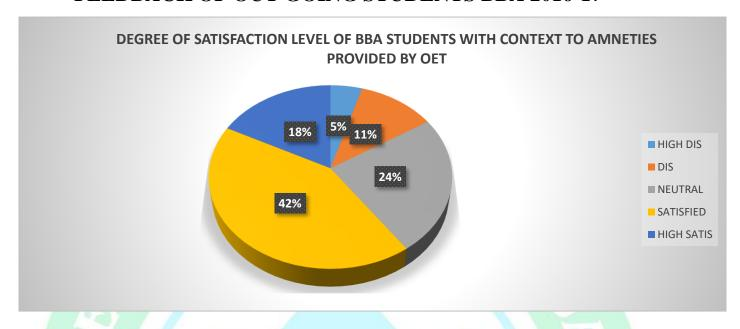
The average result of facilities provided by GHG – DDN is 10 % with context to students who are dissatisfied

The average result of facilities provided by GHG – DDN is 24% with context to students who are neither satisfied nor dissatisfied

The average result of facilities provided by GHG – DDN is 39% with context to students are satisfied

The average result of facilities provided by GHG-DDN is 22 % with context to students who are highly satisfied

FEEDBACK OF OUT GOING STUDENTS BBA 2016-17



DATA ANALYSIS AND INTERPRETATION

The above graph indicates:-

The average result of facilities provided by GHG – DDN is 5 % with context to students who are highly dissatisfied

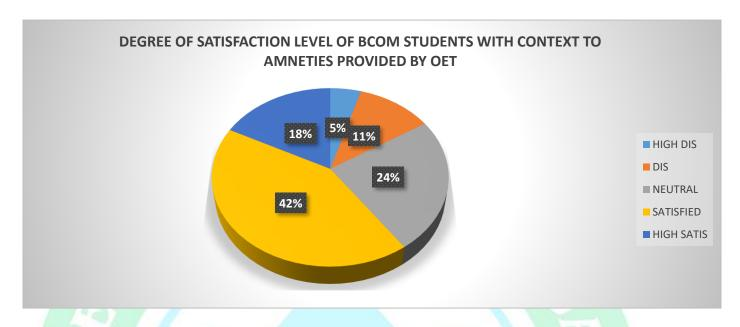
The average result of facilities provided by GHG – DDN is 11% with context to students who are dissatisfied

The average result of facilities provided by GHG – DDN is 24% with context to students who are neither satisfied nor dissatisfied

The average result of facilities provided by GHG – DDN is 42% with context to students are satisfied

The average result of facilities provided by GHG – DDN is 18% with context to students who are highly satisfied

FEEDBACK OF OUT GOING STUDENTS OF B.COM 2016-17



DATA ANALYSIS AND INTERPRETATION

The above graph indicates :-

The average result of facilities provided by GHG – DDN is 5 % with context to students who are highly dissatisfied

The average result of facilities provided by GHG – DDN is 9 % with context to students who are dissatisfied

The average result of facilities provided by GHG – DDN is 23% with context to students who are neither satisfied nor dissatisfied

The average result of facilities provided by GHG – DDN is 38% with context to students are satisfied

The average result of facilities provided by GHG – DDN is 25 % with context to students who are highly satisfied